# **IPv6 Basics**

Jordi Palet (jordi.palet@consulintel.es)



### Why a New IP?

Only *compelling* reason: more addresses!

- for billions of new devices,
  - e.g., cell phones, PDAs, appliances, cars, etc.
- for billions of new users,
  - e.g., in China, India, etc.
- for "always-on" access technologies,
  e.g., xDSL, cable, ethernet-to-the-home, etc.



# But Isn't There Still Lots of IPv4 Address Space Left?

- ~ Half the IPv4 space is unallocated
  - if size of Internet is doubling each year, does this mean only one year's worth?!
- No, because today we deny unique IPv4 addresses to most new hosts
  - we make them use methods like NAT, PPP, etc. to share addresses
- But new types of applications and new types of access need unique addresses!



#### Why Are NAT's Not Adequate?

- They won't work for large numbers of "servers", i.e., devices that are "called" by others (e.g., IP phones)
- They inhibit deployment of new applications and services
- They compromise the performance, robustness, security, and manageability of the Internet



#### Incidental Benefits of Bigger Addresses

- Easy address auto-configuration
- Easier address management/delegation
- Room for more levels of hierarchy, for route aggregation
- Ability to do end-to-end IPsec (because NATs not needed)



#### Incidental Benefits of New Deployment

- Chance to eliminate some complexity, e.g., in IP header
- Chance to upgrade functionality, e.g., multicast, QoS, mobility
- Chance to include new enabling features, e.g., binding updates



#### **Summary of Main IPv6 Benefits**

- Expanded addressing capabilities
- Server-less autoconfiguration ("plug-n-play") and reconfiguration
- More efficient and robust mobility mechanisms
- Built-in, strong IP-layer encryption and authentication
- Streamlined header format and flow identification
- Improved support for options / extensions



# Why Was 128 Bits Chosen as the IPv6 Address Size?

Some wanted fixed-length, 64-bit addresses

 – easily good for 10<sup>12</sup> sites, 10<sup>15</sup> nodes, at .0001 allocation efficiency (3 orders of mag. more than IPng requirement)

- minimizes growth of per-packet header overhead

efficient for software processing

- Some wanted variable-length, up to 160 bits
  - compatible with OSI NSAP addressing plans
  - big enough for autoconfiguration using IEEE 802 addresses
  - could start with addresses shorter than 64 bits & grow later
- Settled on fixed-length, 128-bit addresses

- (340,282,366,920,938,463,463,374,607,431,768,211,456 in all!)



#### What Ever Happened to IPv5?

0–3 unassigned

7

8

9

10-15

- 4 IPv4 (today's widespread version of IP)
- 5 ST (Stream Protocol, not a new IP)
- 6 IPv6 (formerly SIP, SIPP)
  - CATNIP (formerly IPv7, TP/IX; deprecated)
    - PIP (deprecated)
  - TUBA (deprecated)
    - unassigned



# **IPv6 Tutorial**

# **Header Formats**






- Internet Protocol, Version 6: Specification
- Changes from IPv4 to IPv6:
  - Expanded Addressing Capabilities
  - Header Format Simplification
  - Improved Support for Extensions and Options
  - Flow Labeling Capability
  - Authentication and Privacy Capabilities



#### **IPv4 Header Format**

• 20 Bytes + Options

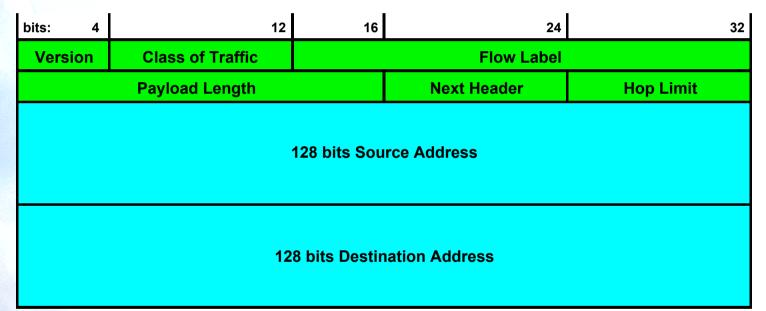






#### **IPv6 Header Format**

#### • From 12 to 8 Fields (40 bytes)



- Avoid checksum redundancy
- Fragmentation end to end



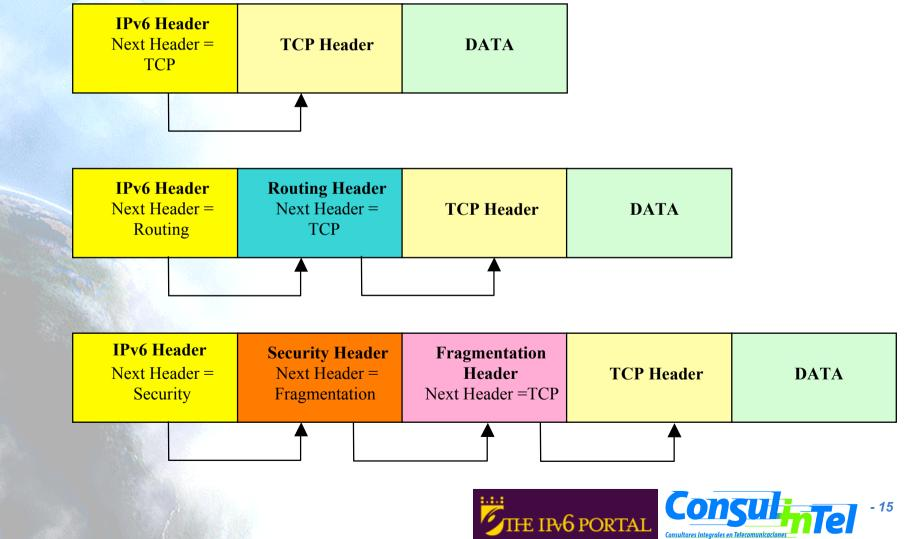
#### **Summary of Header Changes**

- 40 bytes
- Address increased from 32 to 128 bits
- Fragmentation and options fields removed from base header
- Header checksum removed
- Header length is only payload (because fixed length header)
- New Flow Label field
- TOS -> Traffic Class
- Protocol -> Next Header (extension headers)
- Time To Live -> Hop Limit
- Alignment changed to 64 bits



#### **Extension Headers**

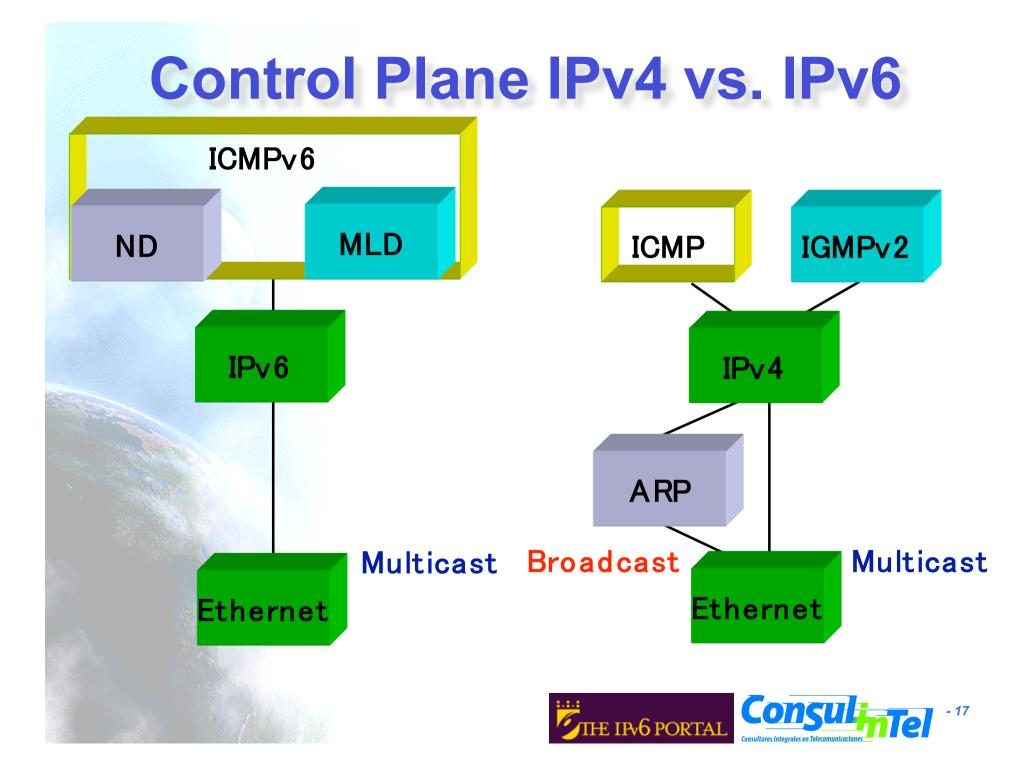
#### • "Next Header" Field



#### **Extension Headers Goodies**

- Processed Only by Destination Node
  - Exception: Hop-by-Hop Options Header
- No more "40 byte limit" on options (IPv4)
- Extension Headers defined currently:
  - Hop-by-Hop Options
  - Routing
  - Fragment
  - Authentication (RFC 2402, next header = 51)
  - Encapsulating Security Payload (RFC 2406, next header = 50)
  - Destination Options





## **IPv6 Tutorial**

# **Addressing and Routing**



#### Text Representation of Addresses

"Preferred" form: Compressed form:

IPv4-compatible:

1080:0:FF:0:8:800:200C:417A FF01:0:0:0:0:0:0:43 becomes FF01::43 0:0:0:0:0:0:13.1.68.3 or ::13.1.68.3

URL:

http://[FF01::43]/index.html





### **Address Types**

Unicast (one-to-one)

- global
- link-local
- site-local (deprecated)
- IPv4-compatible

Multicast (one-to-many) Anycast (one-to-nearest) Reserved



#### **Address Type Prefixes**

address typebinary prefixIPv4-compatible0000...0 (96 zGlobal unicast001Link-local unicast1111 1110 10Site-local unicast1111 1110 11Multicast1111 1110

binary prefix 0000...0 (96 zero bits) 001 1111 1110 10 1111 1110 11 (deprecated) 1111 1111

- All other prefixes reserved (approx. 7/8ths of total)
- Anycast addresses allocated from unicast prefixes





The lowest-order 64-bit field of unicast addresses may be assigned in several different ways:

- auto-configured from a 48-bit MAC address (e.g., Ethernet address), expanded into a 64-bit EUI-64
- assigned via DHCP
- manually configured
- auto-generated pseudo-random number (to counter some privacy concerns)
- possibly other methods in the future



#### Some Special-Purpose Unicast Addresses

 The unspecified address, used as a placeholder when no address is available:

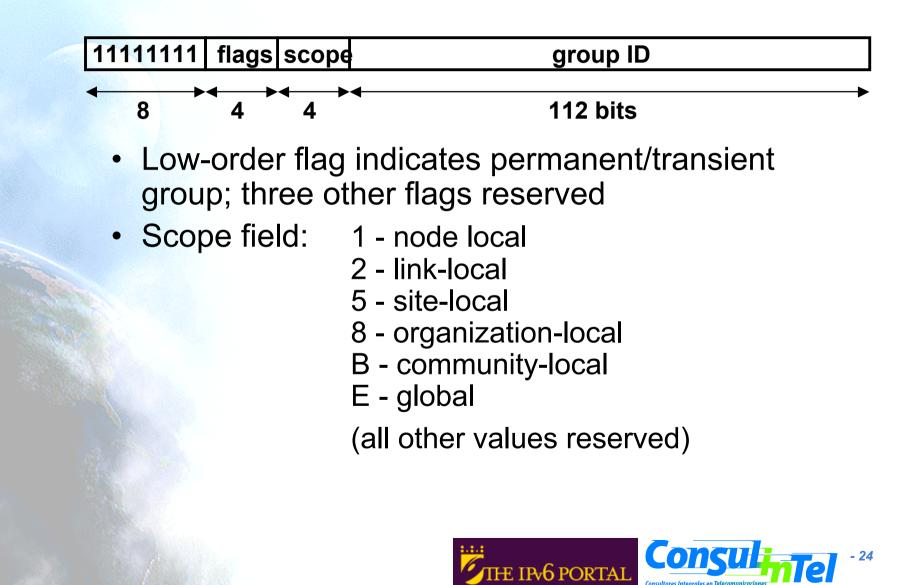
0:0:0:0:0:0:0:0

The loopback address, for sending packets to self:

0:0:0:0:0:0:0:1



#### **Multicast Addresses**



### Routing

- Uses same "longest-prefix match" routing as IPv4 CIDR
- Straightforward changes to existing IPv4 routing protocols to handle bigger addresses
  - -unicast: OSPF, RIP-II, IS-IS, BGP4+, ...

-multicast: MOSPF, PIM, ...

Can use Routing header with anycast addresses
 to route packets through particular regions

-e.g., for provider selection, policy, performance, etc.



# **IPv6 Tutorial**

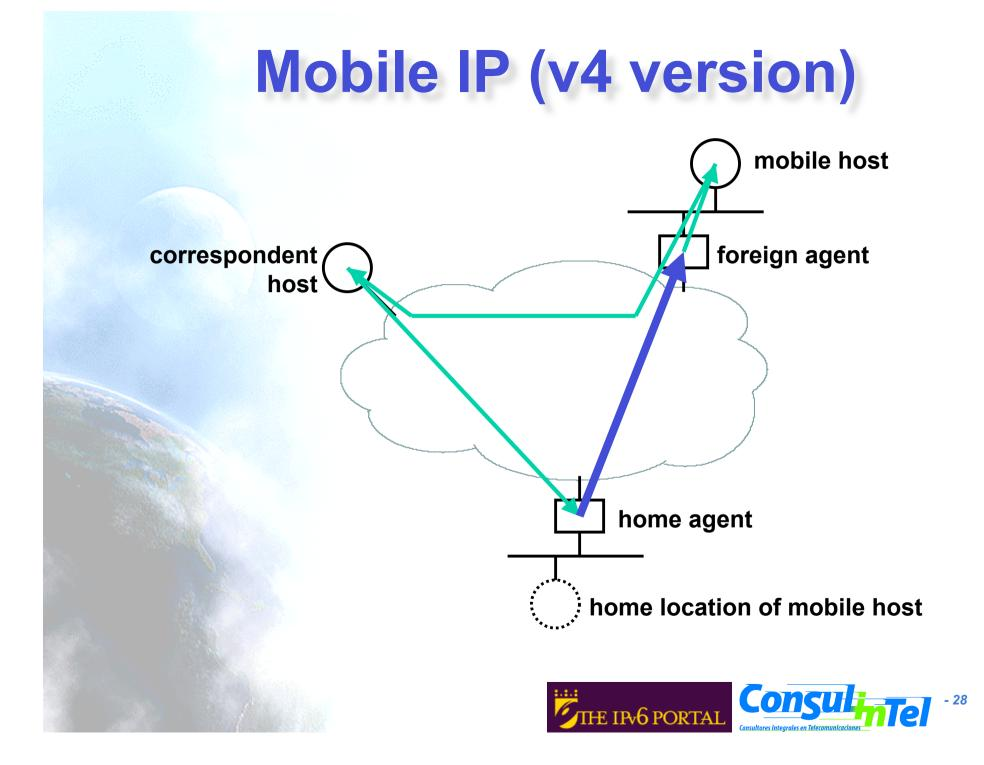
# Mobility

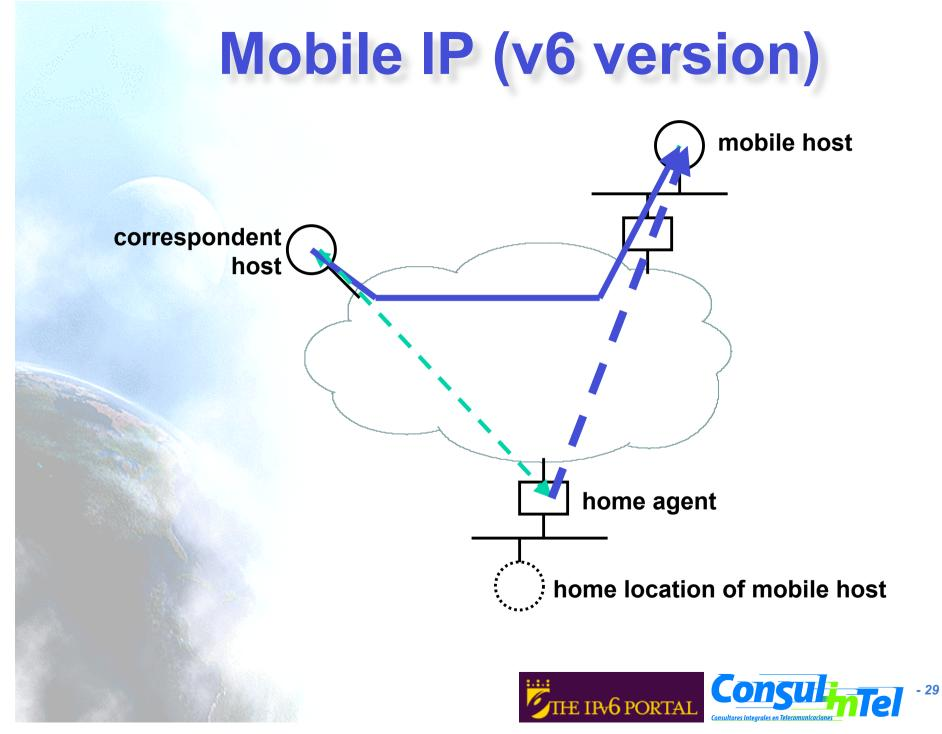


#### **IPv6 Mobility**

- A mobile host has one or more home address(es)
   relatively stable; associated with host name in DNS
- When it discovers it is in a foreign subnet (i.e., not its home subnet), it acquires a foreign address
  - uses auto-configuration to get the address
  - registers the foreign address with a home agent,
    i.e. a router on its home subnet
- Packets sent to the mobile's home address(es) are intercepted by home agent and forwarded to the foreign address, using encapsulation







### **IPv6 Tutorial**

# IPv4-IPv6 Coexistence & Transition



#### Transition / Co-Existence Techniques

A wide range of techniques have been identified and implemented, basically falling into three categories:

- (1) dual-stack techniques, to allow IPv4 and IPv6 to coexist in the same devices and networks
- (2) tunneling techniques, to avoid order dependencies when upgrading hosts, routers, or regions
- (3) translation techniques, to allow IPv6-only devices to communicate with IPv4-only devices

Expect all of these to be used, in combination



#### **Dual-Stack Approach**

- When adding IPv6 to a system, do not delete IPv4
  - this multi-protocol approach is familiar and well-understood (e.g., for AppleTalk, IPX, etc.)
  - note: in most cases, IPv6 will be bundled with new OS releases, not an extra-cost add-on
- Applications (or libraries) choose IP version to use
  - when initiating, based on DNS response:
    - •if (dest has AAAA record) use IPv6, else use IPv4
  - when responding, based on version of initiating packet
- This allows indefinite co-existence of IPv4 and IPv6, and gradual app-by-app upgrades to IPv6 usage
- A6 record is experimental



#### Tunnels to Get Through IPv6-Ignorant Routers

- Encapsulate IPv6 packets inside IPv4 packets (or MPLS frames)
- Many methods exist for establishing tunnels:
  - manual configuration
  - "tunnel brokers" (using web-based service to create a tunnel)
  - "6-over-4" (intra-domain, using IPv4 multicast as virtual LAN)
  - "6-to-4" (inter-domain, using IPv4 addr as IPv6 site prefix)
- Can view this as:
  - IPv6 using IPv4 as a virtual link-layer, or
  - an IPv6 VPN (virtual public network), over the IPv4 Internet (becoming "less virtual" over time, we hope)



#### Translation

- May prefer to use IPv6-IPv4 protocol translation for:
  - new kinds of Internet devices (e.g., cell phones, cars, appliances)
  - benefits of shedding IPv4 stack (e.g., serverless autoconfig)
- This is a simple extension to NAT techniques, to translate header format as well as addresses
  - IPv6 nodes behind a translator get full IPv6 functionality when talking to other IPv6 nodes located anywhere
  - they get the normal (i.e., degraded) NAT functionality when talking to IPv4 devices
  - methods used to improve NAT functionality (e.g, RSIP) can be used equally to improve IPv6-IPv4 functionality



#### Thanks !

**Contact:** 

– Jordi Palet Martínez (Consulintel): jordi.palet@consulintel.es

#### Madrid 2005 IPv6 Summit, info available at: www.ipv6-es.com

