

Internet Number Resource Transfers Update

John Sweeting, Chief Customer Officer



Overview

Number of completed transfers

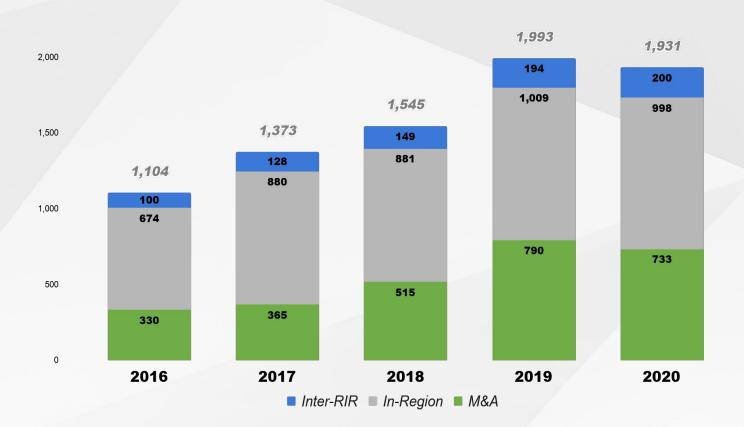
Transfer processing time

Number of IP Addresses transferred

Size of specified transfer address blocks



Transfer Volume



Small change from 2019 to 2020 may indicate we're reaching a stable steady state or a result of the pandemic



Transfer Processing Time

(in days)

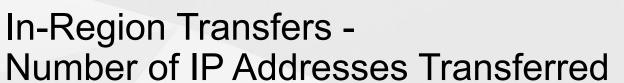




Inter-RIR Transfers -Number of IP Addresses Transferred

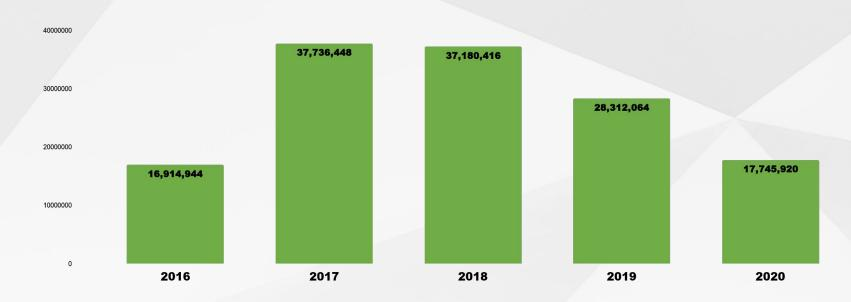
Net 5 year change: -19,004,672 IP addresses







5 year total: 154,000,896 IP addresses

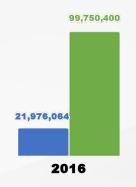


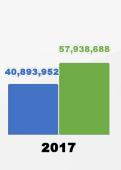
M&A Transfers -Number of IP Addresses Transferred

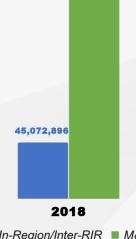


 73% of the approximately 488 million IP addresses transferred were via 8.2 M&A transfers

End result: IP address blocks covered by an agreement increased from 54% to 63% over the past 5 years







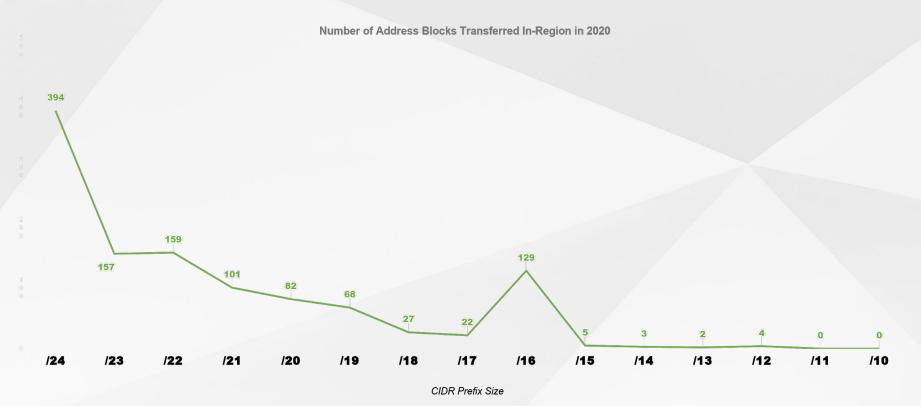
222,504,448







Most Specified Transfer Blocks Are Small





Summary

Number of transfers stabilizing or impacted by pandemic

Transfer processing time stabilizing

Transfer activity increasing (L)RSA coverage

Most specified-transfer blocks are small



Thanks!

Any Questions?